



NEED HELP?

contact us:

1-866-340-3038

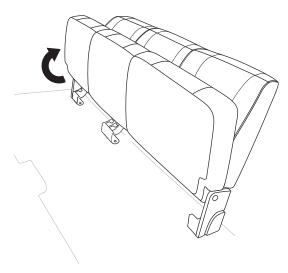


UNDERSEAT ORGANIZER

TG-CB5F2228

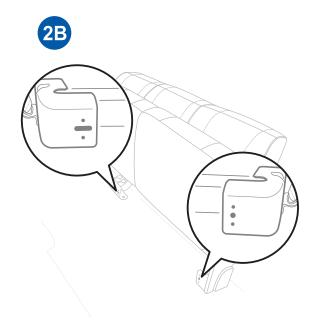
www.tygerauto.com



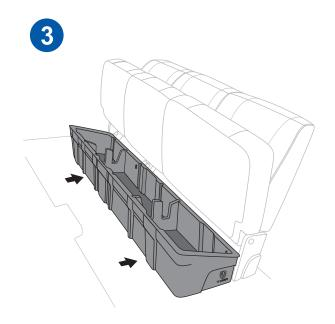


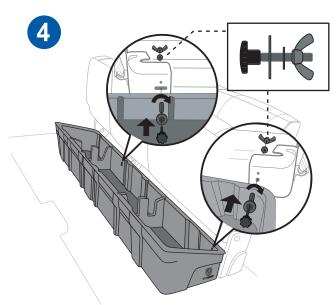


NOTE: Models with factory bottom crossbar, remove all 4 screws to uninstall the bar before continuing on STEP 3. Retain bar and screws for future use.

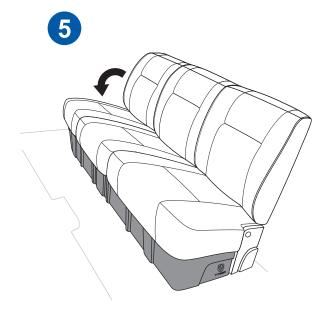


NOTE: Otherwise, follow **STEP 3**.





NOTE: Install the hardware assembly as shown to both hole locations.



www.tygerauto.com V211015